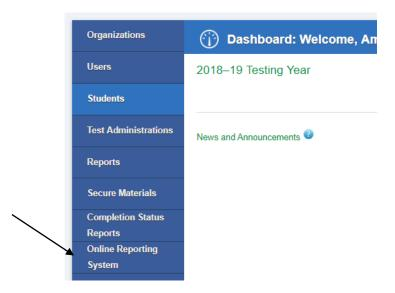
How to View CAASPP Test Scores * Instructions for Teachers

There are many sets of data to analyze. These instructions will show you how to see dispersion of scores by Subject and Claim as well as individual student score information. To see more ways to analyze data in CAASPP, go to http://www.caaspp.org/rsc/pdfs/CAASPP.ORS-guide.2017-18.pdf.

Go to CAASPP – caaspp.org.

Click on the TOMS	Test Operations Management System (TOMS)	tab and log in.

Go to Online Reporting System.



Click on Score Reports.

Welcome to the Online Reporting Sy What are you interested in viewing?	ystem
To download Student Results, click here:	Retrieve Student Results
To view Score Reports, click here:	Score Reports

Choose the Administration Year and then on the Number of Students next to your grade level for ELA or Math. (You can choose previous years to see students' previous results.)

ome Page Dashboard	d	
elect Test and Year		
est: Smarter Summative	•	
dministration: 2018-2019 V	•	
Scores for my current students		
- ,	ine when they tested during the s	alacted administration
	,	
ick on a grade and subject to view	more information.	
worall Porformance on t	the Smorter Summet	ive test, by Subject, Grad
verall renormance on t	ule smarter summat	ive test, by Subject, Grad
	\	×
LA/Literacy	Mathema	IUSS
LA/Literacy	Mathema	
Carade Number of Stud		Number of Students Teste

Compare district data to your school and to your class. Choose the breakdown dropdown to see subgroup information.

ormance on the Smarter S	Summative EL	A/Literacy	Grade 5 Test: 2018-201
down by: All			
Name 🔦	Number of Students	Average Scale Score	Percentage in Each Achievement Level
Orcutt Union Elementary Q (4265260000000)	521	2510 ±4	23 21 34 22
antary Q IS736)	77	2521 ±8	16 16 48 21
Teacher	31	2541 ±14	10 <mark>10</mark> 48 32
Teacher	31	2541 ±14	10 <mark>10</mark> 48 32

Rased on data from the Smarter Summative. 2018-2019 administration

Collected Technical Assistance Contra

Then click on your name. (Roster = Teacher)


Smarter Summative ELA/Literacy Grade 2018-2019	5				
e F					
		Subject:	ELA/Literacy	•	1% Standard Met 🔳 %
rformance on the Smarter Sum	nmar				ł –
akdown by: All	Compa	Grade:	Grade 5	•	
Name ^	Nu	Who:	Roster	•	
Name	Stu				ach Achlevement I
Orcutt Union Elementary (4269260000000)	•	What:	Subject	•	3 21 34 22
əməntary 6045736)		When:	Current Admin	•	16 <mark>16</mark> 4821
Teacher			View		1010 48 32
Teacher	3	1	2541 ±14		10 <mark>10 48 32</mark>

Click on the Who tab to move from Roster to Student. Click on the What tab to move from Subject to Claim.

arter Summa		ELA/Literacy	•	1% Standard Met	56 Standard E
Compa		Grade 5	-		
Nu		Roster Student		ach Achleven	ient Level
5	What:	Subject	•	3 21 34 22	1
	When:	Current Admin	•	16 16 48	21
		View		10 <mark>10</mark> 48	32
	31	2541 ±14		10 <mark>10</mark> 48	32

overall III ELAVERCIACY : eracy Grade 5

Remember that the Claims are categorized "Below Standard, Near Standard and Above Standard". These wide ranges are because there are fewer items in each Claim.



Performance on the Smarter Summative ELA/Literacy Grade 5 Test, by Claim: 2018-2019

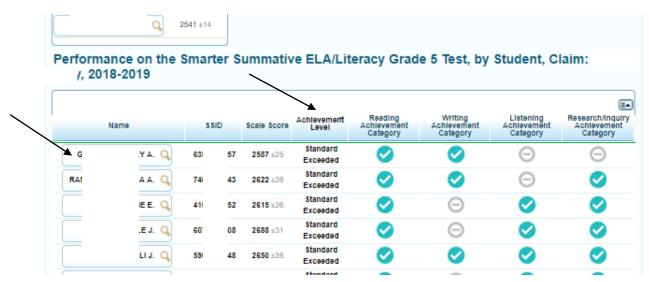
Breakdown by: All	•	Compariso	n: ON	
Name ^	Number of Students	Average Scale Score	Claime	Percent at Each Claim Achievement Category
			ELA/Literacy	
			Reading	22 50 28
Orcutt Union Elementary Q (42652600000000)	521	2510 ±4	Writing	21 49 30
,,			Listening	18 65 17
			Research/Inquiry	22 52 26
			ELA/Literacy	
			Reading	13 52 35
entary 🔍	77	77 2521 ±8	Writing	<mark>16</mark> 62 22
67007			Listening	<mark>9</mark> 74 <mark>17</mark>
			Research/Inquiry	22 49 29
			ELA/Literacy	
			Reading	<mark>10</mark> 48 42
Teacher	31	2541 ±14	Writing	16 55 29
			Listening	10 71 19
			Research/Inquiry	13 39 48
			FLAIL Hanness	

Click on Who > Student and What > Claim to see how individual students did.

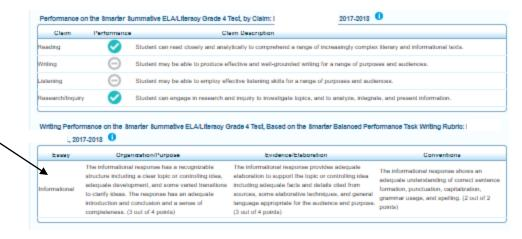
[acy Grade 5 i	est Ruth, Amy and Com		010 2010	
Name	Average Scale Score						
Orcutt Union Elementary (4265260000000)	2510 ±4						
nentary O 045736)	2521 ±8		Subject	ELA/Literacy	•		
Teacher	2541 ±14		Subject.	ELA/Literacy	•		
Performance on	the Smarte	⊐ er Summa	Grade:	Grade 5	•	Student, C	aim:
2018-2019			WHEO;	Student	•		
			*				
Name	^ \$SID	Scale Sc	o What:	Claims	•	Listening Achievement Category	Research/Inquiry Achievement Category
CI DRO	95:	122 2505 ±	2				
J.			² When:	Current Admin	•	Θ	Θ
CIL.	Q 84i	180 2474 ±	when:	Current Admin	•	Θ	Θ
			20	View	Ŧ	0	
CIL	Q 84;	180 2474 ±	tand	View	•	0	

You can click on the title row to sort lowest - highest and vice versa.

Click on a student's name to see detailed results for individual students.



Notice on the bottom of the Student Score Report for ELA, you can see which Writing Genre was given to the student and the feedback from the reviewers....



You can search for individual students when you first log in.

Score Reports	Reports & Files *	
	🚨 Inbox 🔍 Sear	oh Students Upload Rosters Add Roster VI
Now viewing: SCOTES	for my current students Change yo	ur Selection

Student Search Results

Search by Name

	Search Students	X	
	Scores for my current students Change your Selection		e Ma
	School Year 2018-2019 V		
1	Select Student By Name V		e Ma
	Enter exact first name and/or Enter exact last name		e Ma
	Gearch		e Ma
			J

You can see multiple years' results.

Student Search Results

	Last Name ^		First Name	Date of Birth		SSID	School
				04/11/2008		,	Alice Shaw Elementary
2016-2017	Smarter Summative	0	Smarter Summative ELA/L	iteracy Grade 3	0	Smarter Summative Ma	thematics Grade 3
2017-2018	Smarter Summative	0	Smarter Summative ELA/L	iteracy Grade 4	0	Smarter Summative Ma	thematics Grade 4
2018-2019	Smarter Summative	0	Smarter Summative ELA/L	iteracy Grade 5	0	Smarter Summative Ma	thematics Grade 5

If you have any questions, call Janet at 805 938-8931 or send an email to <u>ibertoldi@ocutt-schools.net</u>.

Also, the CAASPP instructions can be found at <u>http://www.caaspp.org/rsc/pdfs/CAASPP.ORS-</u> <u>guide.2017-18.pdf</u>. You'll find 85 pages of fun instructions there!